9331 P350 AccessTile_Booklet_Interior-6.indd 11 1/23/09 10:36:53 AM

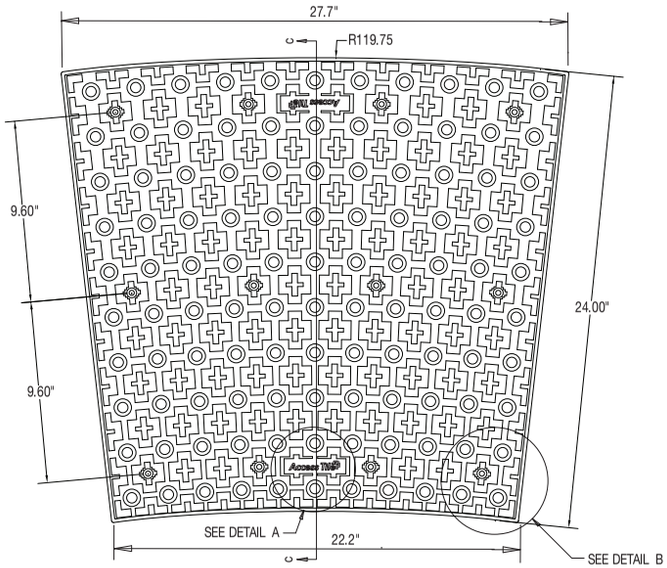

PLAN

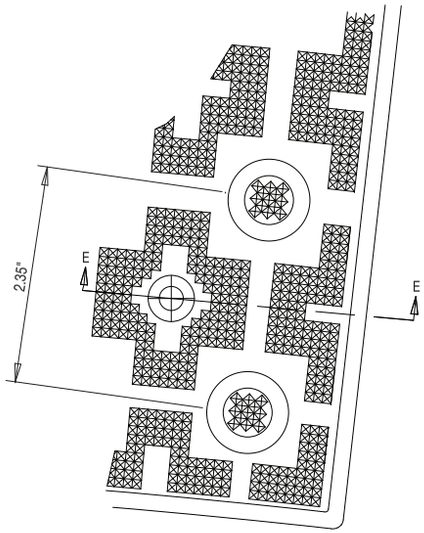

DETAIL B

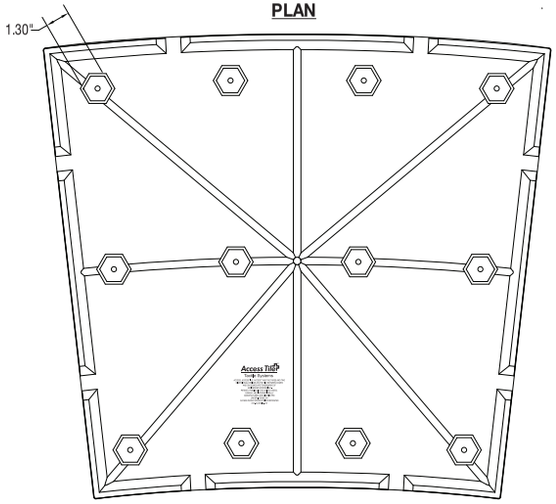

UNDERSIDE VIEW

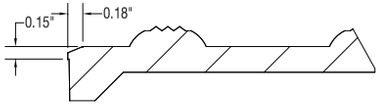

DETAIL D

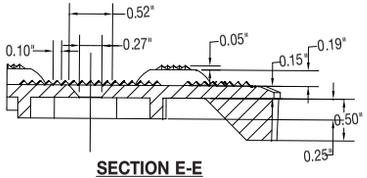

SECTION E-E

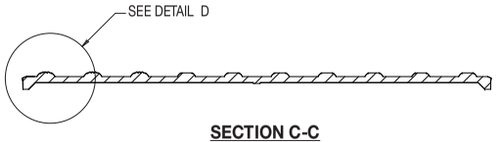

SECTION C-C

DETAIL A

www.AccessTile.com

Access Products Inc

© Access Products Inc.
ACCESS, ACCESS TILE, ACCESS AND THE THREE AND TWO DIMENSIONAL DESIGNS ON THE TILE BETWEEN DOMES AND ON DOMES ARE TRADEMARKS OF ENGINEERED SYSTEMS INC.
PATENTS PENDING IN THE UNITED STATES, CANADA AND INTERNATIONALLY
MANUFACTURED AND DISTRIBUTED UNDER LICENSE BY ACCESS WORLD PRODUCTS INCORPORATED
www.accesstile.com
© KENNETH E. SZEKELY

MATERIAL LIST

ITEM	DESCRIPTION	PART NO.	QTY
1	ACCESS TILE	ACC-R-2X2CRV	1
2	ACCESS SCREW	ACC-SCRE	12
3	ACCESS ANCHOR	ACC-ANCR	12

REFERENCE DRAWINGS

DWG. NO.	DESCRIPTION

No.	DATE	REVISION	APPR.

SCALE 1"=1'-0" U.N.O. FULL SIZE ONLY 0 3 6 9 12 15

DESIGNED KES — DATE 10/09/2008

DRAWN RWO — 10/15/2008

CHECKED KES

NOTE: STANDARD TOLERANCE ± 0.05"

TRADE DETECTABLE WARNING SURFACE — PART NO. ACC-R-3X4

MATERIAL POLYMER COMPOSITE

SUBJECT
ACCESS TILE®
TRUNCATED DOME, DETECTABLE WARNING TACTILE SURFACE

PROJECT
ACCESS TILE®
TRUNCATED DOME, DETECTABLE WARNING TACTILE SURFACE
2X2 CURVED CAST IN PLACE REPLACEABLE INLINE DOME TILE DRAWING.

DRAWING NO. ACC-R-2X2CRV — REV NO. Ø

CURVE

CAST IN PLACE REPLACEABLE
2.35" DOME SPACING

Access Tile®
www.accesstile.com 888-679-4022